Emily Dennis, Byron Morgan and Martin Ridout

The N-mixtur model

Data

Model

Multivariate Poisson mode

N-mixture model performance

Application

Discussion

References

N-mixture models

Emily Dennis, Byron Morgan and Martin Ridout

8 July 2014





Emily Dennis, Byron Morgan and Martin Ridout

The N-mixture model

Data

Mode

Multivariate Poisson mode

N-mixture model performance

Application

Discussio

Reference

What the N-mixture model does

- N-mixture models can estimate animal abundance from a set of counts with both spatial and temporal replication whilst accounting for imperfect detection.
- A benefit of the N-mixture model is the reasonably low cost and effort required for data collection compared to alternative sampling methods.
 - Applies for many citizen-science based monitoring programs.
 - Highly cited paper: Royle(2004, Biometrics).
- Many extensions exist, including
 - The use of covariates to examine spatial patterns in abundance and detection.
 - The creation of maps of spatial abundance.

Emily Dennis, Byron Morgan and Martin Ridout

The N-mixtu model

Data

Mod

Multivariate

N-mixture model performano

A It a a stan

Discussio

References

Basic Data

Point count data for American redstart

	Sample									
Site	1	2	3	4	5	6	7	8	9	10
1	0	0	0	1	0	0	0	0	0	0
2	0	0	0	0	0	0	0	0	0	0
3	1	0	0	0	0	0	0	0	0	0
4	0	1	1	3	1	2	2	1	0	1
5	2	0	1	1	0	0	1	0	0	0

Results in an estimated expected number of 2.81, when 50 sites are sampled.

Emily Dennis, Byron Morgan and Martin Ridout

The N-mixture

Data Model

....

Multivariate Poisson mode

N-mixture model performance

Application

Discussio

References

Forming the likelihood

A set of counts is made during t = 1, ..., T sampling occasions at i = 1, ..., R sites of a closed population.

- Each individual has the same detection probability, p.
- The counts n_{it} at site i and time t are

$$n_{it} \sim \text{Bin}(N_i, p),$$

where N_i is the unknown population size at site i.

• Assuming N_i to be independent random variables with probability function $f(N; \theta)$, such as Poisson or negative binomial, the likelihood is

$$L(p,\theta;\{n_{it}\}) = \prod_{i=1}^{R} \left\{ \sum_{N=\max_{t} n_{it}}^{\infty} \left(\prod_{t=1}^{T} \operatorname{Bin}(n_{it};N,p) \right) f(N;\theta) \right\}$$

Emily Dennis, Byron Morgan and Martin Ridout

The N-mixtur

Dat

Model

Multivariate Poisson mode

N-mixture model performance

Application

Discussion

References

To infinity and beyond

A set of counts is made during t = 1, ..., T sampling occasions at i = 1, ..., R sites of a closed population.

- Each individual has the same detection probability, p.
- The counts n_{it} at site i and time t are

$$n_{it} \sim \text{Bin}(N_i, p),$$

where N_i is the unknown population size at site i.

• Assuming N_i to be independent random variables with probability function $f(N; \theta)$, such as Poisson or negative binomial, the likelihood is

$$L(p, \theta; \{n_{it}\}) = \prod_{i=1}^{R} \left\{ \sum_{N=\max_{t} n_{it}}^{K} \left(\prod_{t=1}^{T} \operatorname{Bin}(n_{it}; N, p) \right) f(N; \theta) \right\}$$

• Requires selection of a value, K, for ∞ .

Emily Dennis, Byron Morgan and Martin Ridout

The N-mixtur

Data Model

Multivariate Poisson mode

N-mixture model performance

Amaliantia

Discussion

Deference

Computer packages

- PRESENCE
- unmarked

Both of these have a default value for K. As we shall see, this can be dangerous. It would be nice to avoid having to choose K, and we now show how this can be done.

Emily Dennis, Byron Morgan and Martin Ridout

The N-mixtu

Date

WIOGCI

Multivariate Poisson model

N-mixture model

A It It ...

Discussio

Deferences

Equivalence with the multivariate Poisson model

- The N-mixture model is equivalent to the multivariate Poisson with a particular covariance structure.
- The equivalence can be illustrated via comparison of probability generating functions.
- Here we illustrate the bivariate Poisson model (T = 2).

Emily Dennis, Byron Morgan and Martin Ridout

The N-mixtur

Data

A 4 10 1 1 1

Multivariate Poisson model

N-mixture model performan

Discussion

References

The bivariate Poisson

• Consider T=2 and counts n_1 and n_2 for a particular site written as

$$n_1 = X_1 + X_{12}$$
 and $n_2 = X_2 + X_{12}$

- $X_1, X_2 \sim \operatorname{Pois}(\theta_1)$, where $\theta_1 = \lambda p(1 p)$, and $X_{12} \sim \operatorname{Pois}(\theta_0)$, where $\theta_0 = \lambda p^2$.
- All values are independent.
- Note relationship with capture-recapture: Cormack (1989)
- Then (n_1, n_2) follow a bivariate Poisson distribution, with $corr(n_1, n_2) = p$, and the likelihood is

$$L(p,\lambda;\{n_{it}\}) = e^{-(2\theta_1+\theta_0)} \prod_{i=1}^R \left\{ \frac{\theta_1^{n_{i1}+n_{i2}}}{n_{i1}! n_{i2}!} \sum_{m=0}^{\min(n_{i1},n_{i2})} \binom{n_{i1}}{m} \binom{n_{i2}}{m} m! \left(\frac{\theta_0}{\theta_1^2}\right)^m \right\}$$

Emily Dennis, Byron Morgan and Martin Ridout

The N-mixtur

Data

....

Multivariate Poisson model

N-mixture model

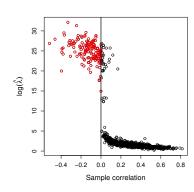
pertormal

Discussio

Reference

Performance of the bivariate Poisson model

- Investigate model performance via simulation.
 - 1000 simulations for $\lambda = 5$, p = 0.25 and R = 20.
- In some cases estimates for λ were very large.
 - Associated with small or negative values of the product moment sample correlation.



Emily Dennis, Byron Morgan and Martin Ridout

The N-mixture model

Data

Mode

Multivariate Poisson model

N-mixture model performano

Applicat

Discussion

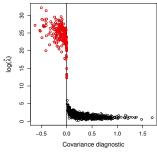
Referenc

A covariance diagnostic for T=2

Negative values of an estimate of the covariance diagnose high estimates of λ .

$$cov^*(n_1, n_2) = mean(n_1 * n_2)$$

- $\{mean(n_1 + n_2)/2\}^2$



- Hence in these instances $\hat{\lambda}$ is actually infinite (and $\hat{p}=0$) and high estimates are obtained as an artefact of the optimisation routine stopping prematurely when the likelihood is flat.
- Simulations suggest that the diagnostic extends for T > 2.

Emily Dennis, Byron Morgan and Martin Ridout

The N-mixture

Data

N4 - 1 -

Multivariate

N-mixture model performance

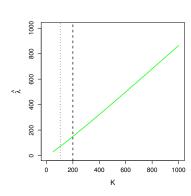
Applic

Discussio

Reference

The effect of the choice of K on fitting the N-mixture model

- The infinite values of $\hat{\lambda}$ for the bivariate Poisson are limited by the value of K in the N-mixture model.
- unmarked $K = \max(\text{count}) + 100$ (dotted)
- PRESENCE K = 200 (dashed)
- The model should always be fitted for multiple values of K.



covariance diagnostic ≤ 0

Emily Dennis, Byron Morgan and Martin Ridout

The N-mixtur

Data

Model

Multivariate Poisson mode

N-mixture model performan

Application

Discussio

References

Application to Hermann's tortoise data

- Analyse data from a study of the threatened Hermann's tortoise Testudo hermanni in southeastern France.
- R=118 sites were each surveyed T=3 times.
- Sample covariance diagnostic suggests stable estimates from the N-mixture model (1.052).
- From the N-mixture model with Poisson mixing distribution $\hat{\lambda}=4.70$ and $\hat{p}=0.28$, and were stable for $K\geq 30$.
- But the negative binomial model is better, and estimates using the negative binomial distribution do not stabilise for increasing values of *K*.
 - Hence results presented for the negative binomial will vary with K.

Emily Dennis, Byron Morgan and Martin Ridout

The N-mixture

Data

Mode

Multivariate

N-mixture model

Application

Discussion

References

Hermann's tortoise



Emily Dennis, Byron Morgan and Martin Ridout

The N-mixtur model

Data

NAC-147----

Multivariate Poisson mode

model performance

Discussion

References

Discussion

- The N-mixture model can produce infinite estimates of abundance.
 - Particularly when the number of sampling occasions and/or sites is limited and detection probability low.
- The equivalence with the multivariate Poisson was used to understand and diagnose this behaviour.
 - Avoids the requirement to select an upper bound *K*.
- Is there a suitable diagnostic for the Negative Binomial distribution?
- Use R package.
- Note the use of N-mixture for fitting Multivariate Poisson (EM and composite likelihood currently used).

Emily Dennis, Byron Morgan and Martin Ridout

The N-mixture model

Dat

WIOGCI

Multivariate Poisson mode

N-mixture model performance

Discussion

References

References

- Adamis and Loukas (1994) J. Stat. Comput. Simul., 50, 163–172.
- Cormack, R.M. (1989) Biometrics, 45, 395–414.
- Couturier, T., Cheylan, M., Bertolero, A., Astruc, G. and Besnard, A. (2013) The Journal of Wildlife Management, 77, 454-462.
- Dennis, E. B., Morgan, B.J.T. and Ridout, M.S. (2014)
 Biometrics Invited revision.
- Jost, T.A., Brcich, R.F. and Zoubir, A.M. (2006) Proceedings, IEEE International conference on Acoustics, Speech and Signal Processing, III, 656-659.
- Karlis, D. (2003) J. Appl. Statistics, **30**, 63–77.
- Royle, J.A. (2004) Biometrics, 60, 108-115.